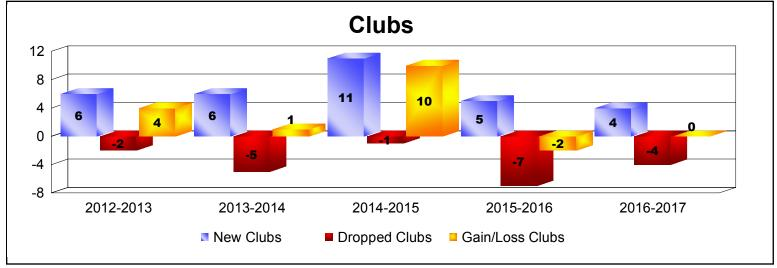
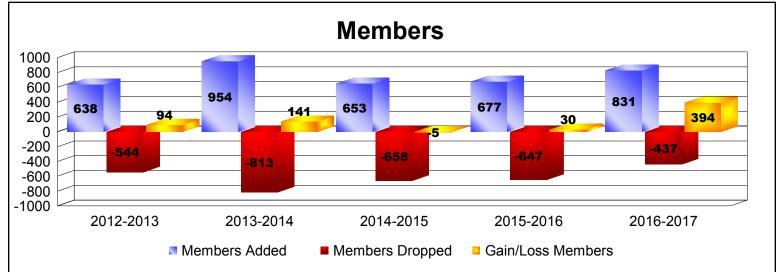
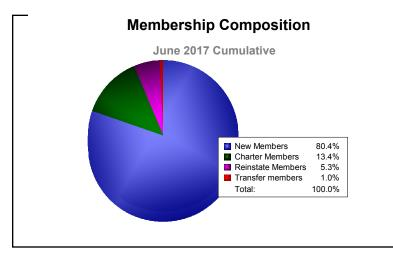
District 318 A

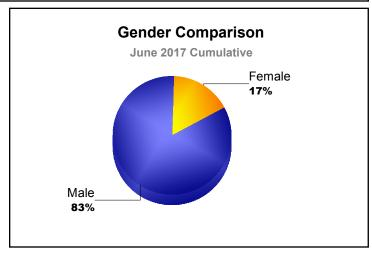
As of June 2017 Cumulative

Year	New Clubs	Dropped Clubs	Gain/ Loss Clubs	New Members	Charter Members	Reinstate Members	Transfer Members	Total Member Added	Total Members Dropped	Gain/ Loss Members
2012-2013	6	-2	4	293	215	125	5	638	-544	94
2013-2014	6	-5	1	483	306	144	21	954	-813	141
2014-2015	11	-1	10	291	330	26	6	653	-658	-5
2015-2016	5	-7	-2	478	161	37	1	677	-647	30
2016-2017	4	-4	0	668	111	44	8	831	-437	394
Average	6	-4	3	443	225	75	8	751	-620	131









MBR0065 Page 1 of 1 7/21/2017 12:51:26PM